

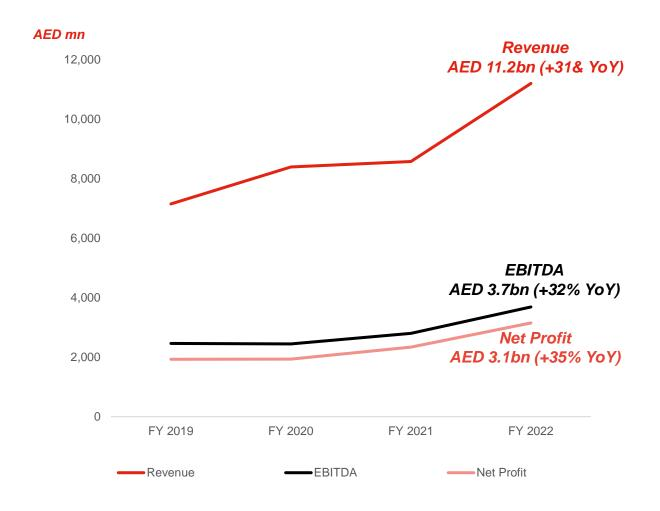


ALDAR PROPERTIES

FY 2022 HIGHLIGHTS

STRONG GROUP PERFORMANCE





- Ongoing execution of transformational growth strategy
- AED 11.5bn capital deployed or committed in 2022
 - AED 7.4bn Aldar Investment (7-8% stabilized NOI yield)
 - AED 4.1bn Aldar Development
- AED 14.4bn record Development Sales (+99% YoY)

FY 2022 HIGHLIGHTS

ALDAR INVESTMENT



	Aldar Investment ¹ (AUM +32bn)		FY 2022 Highlights
Aldar Investment Properties (AIP)	Diversified portfolio of retail, commercial, residential and logistics assets in UAE Highest non-GRE credit rating in region (Baa1) ² GAV of AED 24bn (US\$ 6.4bn) ³ EBITDA of AED 1.6bn (US\$ 450mn)	Strong Performance	 Adj. EBITDA AED 1.6bn (+34% YoY) AIP – AED 1.1bn (+24% YoY) – occupancy 92% H&L – AED 202mn (+172% YoY) – occupancy 72% Education – AED 154mn (+6% YoY)
Hospitality & Leisure (H&L)	Portfolio of hotel and leisure assets anchored around Yas and Saadiyat Islands in Abu Dhabi and in Ras Al-Khaimah GAV of AED 4.5bn (US\$ 1.2bn) ³ EBITDA of AED 520mn (US\$ 140mn)		 M&A – Deployed AED 7.4bn in 2022, most notable: ADGM (AED 4.3bn)
Education	Leading education group in Abu Dhabi Operates 28 schools, c.33k pupils Committed over AED 1bn (US\$ 270mn) for growth EBITDA of AED 154mn (US\$ 42mn)	Key Drivers	 RAK Hospitality (AED 1.5bn) Logistics (AED 400mn) Recovery of Hospitality post Covid Repositioning of primary Retail outlet – Yas Mall
Principal Investments	High growth strategic businesses including property and facilities management subsidiaries (Provis, Khidmah) • EBITDA of AED 98mn (US\$ 27mn) ⁴	2023 Guidance	■ Aldar Investment - Adj EBITDA AED 2.0 to 2.1bn ^{4,5}

⁵ Adjusted for fair value movements (excluding amortization of leasehold assets), reversal of impairments, and one-off gains/losses on acquisitions

Revenue AED 4.5bn (US\$ 1.2 bn)

(+21% YoY)

EBITDA AED 2.4bn (US\$ 0.7bn) (+57% YoY)

^{7 2022 &}lt;sup>3</sup> Including acquisitions during 2022

² Moody's credit rating for Aldar Investment Properties LLC which comprises the majority of Aldar's Investment properties portfolio. AIP is an issuer ⁴ Excluding Pivot of US\$ 1bn of Islamic bonds maturing in 2025 and 20293 3 .

⁵ Adjusted for fair value mo

FY 2022 HIGHLIGHTS

ALDAR DEVELOPMENT



	Aldar Development ¹
Property Development & Sales	 Aldar's core UAE residential build-to-sell business 69mn sqm strategic land bank across key designated investment zones in the UAE UAE revenue backlog of AED 12.1bn Avg gross profit margin – 30 to 35%
Project Management Services	Project management business on behalf of the Government of Abu Dhabi Backlog AED 64.8bn (+56% YoY) 4.7% fee Avg gross profit margin – 75%
Egypt	Majority stake in leading Egyptian developer, SODIC² ■ Revenue backlog of AED 5.5bn

- L'	2022	1316	177
	דדעי	ши	1112

Strong Performance

- Group Sales AED 14.4bn (+99% YoY)
 - Abu Dhabi AED 11.0 bn
 - Egypt AED 3.4 bn
- Group Sales Revenue Backlog AED 17.6bn (+195% YoY)
- Project Management Gross Profit AED 451mn

Key Drivers

- Record sales from new launches in UAE
- Increased UAE National and Expat demand

2023 Guidance

- Group Sales AED 15 to 17bn
- Group Revenue Backlog AED 21 to 23bn
- Project Management Gross Profit AED 500 to 550mn

Revenue AED 7.0bn (US\$ 1.9bn) (+38% YoY) EBITDA AED 1.5bn (US\$ 0.4bn) (+16% YoY)

¹ FY 2022

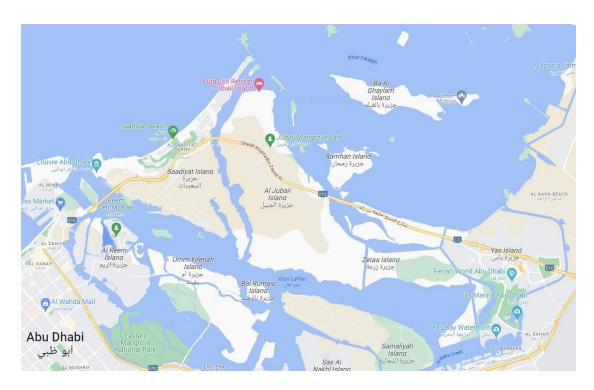
² SODIC owned in consortium with ADQ. Consortium owns 85.5% of SODIC (Aldar share of 59.9%).

YTD 2023 ANNOUNCEMENT HIGHLIGHTS



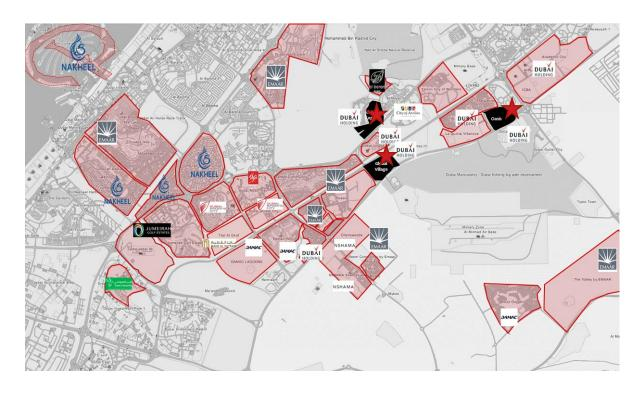
Al Fahid Island Acquisition in Abu Dhabi

- 3.4mn sqm island
- AED 2.5 bn paid over 5 years
- GDV AED 26bn



Joint Venture with Dubai Holding

- 3.6mn sqm (3 communities)
- 9,000 units
- GDV +AED 20bn



KEY SUSTAINABILITY UPDATES



Progress in our sustainability strategy

Economy

- Recirculated AED 7.6 billion to the local economy by awarding contracts to ICV-certified companies.
- Trained 400+ suppliers on sustainability

Community

- Announced the first Sustainable City in Abu Dhabi on Yas Island in collaboration with Diamond Developers
- Introduced a revamped CSR strategy and an investment model which places strategic collaborations at the heart of our approach to create positive social and environmental impact.

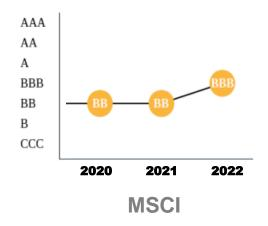
People

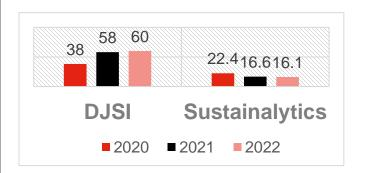
- Launched the free, 24/7 grievances hotline for workers deployed on three of our active project sites.
- 100% of general contractors have demonstrated an improvement in employment practices related compliance since their initial onboarding.
- Women in top-management from 18.6% in 2021 to 21.7% in 2022.
- Group turnover rate down from 23.6% in 2021 to 18.7% in 2022.

Environment

- Activated Aldar Net Zero Plan, that outlines our pathway to achieve Net Zero emissions by 2050.
- Completed the energy retrofit project on 38 assets under management and committed to report savings in 2023.
- Invested additional AED 25 million in energy retrofit projects across 13 of our managed residential communities. Completion expected in May 2023.

ESG rating improvement Year-on-Year





TOGETHER WE CAN ACHIEVE NET ZERO.






CLEAR TARGETS TO COMPEL ACTION



90% REDUCTION IN SCOPE 1 AND 2 EMISSIONS

45% REDUCTION IN SCOPE 3 EMISSIONS INTENSITY

v. 2021 baseline.



97% REDUCTION IN GREENHOUSE GAS EMISSIONS

produced by our value chain where we exert reasonable control over reduction activities

OUR DECARBONISATION FOCUS AREAS



LOW CARBON DESIGN



LOW CARBON
SUPPLY CHAIN



GREEN CONSTRUCTION



CLEAN ENERGY



RESOURCE EFFICIENCY & MANAGEMENT



TENANT INITIATIVES



CIRCULAR ECONOMY




SUSTAINABLE ACQUISITIONS

Note:

Scope 1 emissions are direct emissions from owned or controlled sources


Scope 2 emissions are indirect emissions from the generation of purchased energy

Scope 3 emissions are all indirect emissions (not included in scope 2) that occur in the value chain of the reporting company, including both upstream and downstream emissions





ALDAR PROPERTIES





ABU DHABI



ABU DHABI – ONE OF THE MOST ATTRACTIVE AND STABLE INVESTMENT DESTINATIONS GLOBALLY



ABU DHABI PRESENTS A UNIQUE OPPORTUNITY TO EARN ONE OF THE HIGHEST SPREADS TO SOVEREIGN RETURNS ON INSTITUTIONAL-GRADE REAL ESTATE IN AA-RATED US\$ PEGGED ECONOMY

UAE is the 2nd
largest GCC
economy after KSA
(GDP: US\$ 421bn¹)

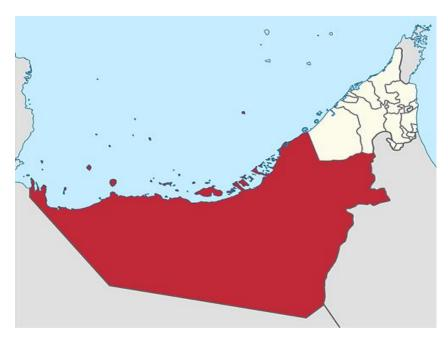
- Abu Dhabi contributes the majority of the UAE's GDP (US\$ 249bn¹)
- 6th largest proven country oil reserves: c. 100 billion barrels² (6.3% of world's oil reserves)
- Over two-thirds of GDP from non-hydrocarbon sources

Robust fiscal and sovereign balance sheet position

- One of the few AA economies in the world (top-rated in the GCC)
- Sovereign foreign assets (281% GDP³) and low Government debt (7% of GDP³)
- Among the highest GDP / capita in the world: USD 97k⁴

Strong basis for Foreign Direct Investment

- US\$-pegged currency, unconstrained cross border flow of capital
- Reform and pro-business minded government with sizeable fiscal expansion agenda
- Significant recent legislative changes to enhance UAE's competitiveness



- Abu Dhabi is the capital city and largest Emirate of the UAE
- Abu Dhabi represents 87% of UAE's land area
- UAE population of 9.3m⁵ (non-citizen population comprises over three quarters⁴)

Notes

- 1. Nominal GDP (2019) Abu Dhabi bond offering circular (Sep 2021).
- OPEC (Dec 2019); boe (barrel of oil equivalent).
- Federal Competitiveness and Statistics Authority, 2017 Nominal GDP.
- Statistics Centre Abu Dhabi (SCAD) (2019).
- Oxford Economics (2021).

ABU DHABI - POSITIONED FOR SIGNIFICANT GROWTH





WORLD-LEADING COVID-19 POLICY RESPONSE

HIGHEST VACCINATION
RATES AND EFFECTIVE
TESTING REGIME



STRONG POST-PANDEMIC RECOVERY

POISED FOR SUSTAINABLE LONG-TERM GROWTH



BOLD FISCAL AGENDA AND POLICY REFORMS

INCREASING LOCAL
RESIDENCY, BOOSTING
AGGREGATE DEMAND AND
ECONOMIC DIVERSIFICATION



ADVANCING PPP / PRIVATIZATION AGENDA

SIGNIFICANT OPPORTUNITY
FOR PRIVATE SECTOR
PARTNERS (UNIQUE ACCESS
TO DEALS, CAPITAL, NETWORK)

ABU DHABI – BOLD FISCAL AGENDA AND POLICY REFORMS



IN ADDITION TO SUPPORTIVE MACRO FUNDAMENTALS, ABU DHABI IS UNDERPINNED BY PROGRESSIVE POLICY / LEGISLATIVE REFORM AND STRUCTURAL ATTRIBUTES

Federal law changes to enhance UAE's competitiveness

Visa / immigration reform -Citizenship, Golden 10-yr visa, short-term worker visas

Company law reform – 100% foreign ownership

Real estate law reform – designated investment zones & foreign ownership in 'land'

Liberalization of personal /

Fiscal stimulus to support long-term growth and aggregate demand

US\$ 15bn Ghadan 21 stimulus plan for businesses

US\$ 122bn 5-yr capex program for ADNOC

Operation 300bn – double industrial sector GDP contribution by 2031

Capex incentives to attract Foreign Direct Investment

Economic diversification driven by sustainability / focused on knowledge-based economy

Amazon Web Services to open three data centres in the UAE in 2022

Partnering with Microsoft under the "Microsoft for Startups"

Exploration of spaceships, probes, telescopes, satellite communications technology

Developing an innovation lab, a healthy R&D fund and virtual research institutes

Maturation of real estate market

Balanced & regulated property market anchored by local demand

Increasing resident expat / foreign buyer profile

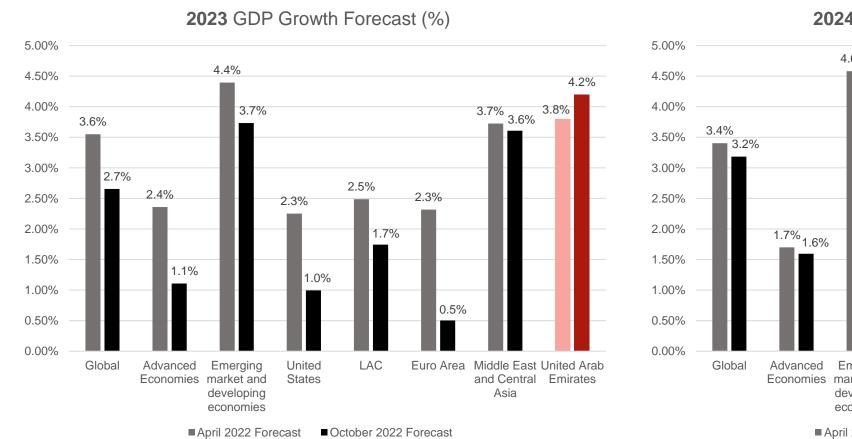
Increasing institutional ownership of real estate

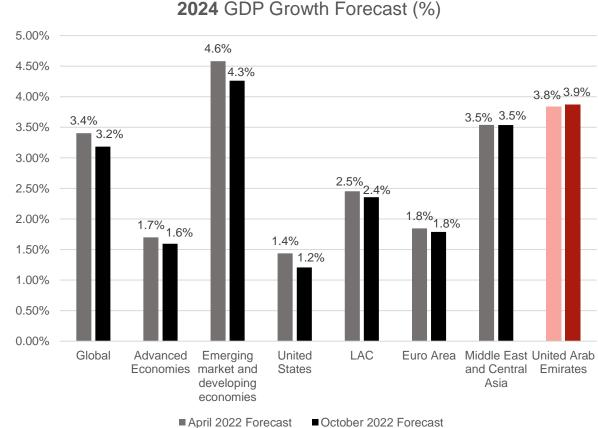
Strong program of government infrastructure investment / capex

UAE – STRONG GROWTH PROSPECTS DESPITE GLOBAL HEADWINDS



LATEST IMF WORLD ECONOMIC OUTLOOK REPORT REVISED UAE GROWTH FORECAST UPWARDS WHILE DOWNGRADING GLOBAL FORECASTED GROWTH





Note:

Based on IMF World Economic Reports issued in April 2022 (for previous forecast) and October 2022 (for updated forecast).



ALDAR OVERVIEW



LEADING REGIONAL REAL ESTATE PLAY DELIVERING GROWTH



BENEFITING FROM ACCESS TO SIGNIFICANT GROWTH CAPITAL AND SUPPORTED BY STRONG MACRO TAILWINDS



ALDAR HIGHLIGHTS

- ✓ **Abu Dhabi master developer of iconic destinations** with proven delivery and sales track-record and leading share in off-plan residential sales: +80% mkt share¹
- ✓ Well-positioned strategic landbank across prime locations in the UAE: 69mn sqm controlled / owned landbank²
- ✓ Unique institutional-class investment portfolio in UAE supporting a growing, recurring revenue base: AuM of +AED 32bn
- ✓ Strategic delivery partner for the Government of Abu Dhabi on social infrastructure projects: AED 64.8bn Projects backlog
- ✓ Transparent and consistent policies on leverage and dividend pay-out, supporting prudent capital allocation and visibility of shareholder returns: 2012-2022 dividend CAGR: 10%
- ✓ Delivering growth with expansion into new markets and asset classes: Significant capital deployment over last 18 months including acquisition of SODIC³ and c. AED 11.5bn deployed in 2022
- ✓ Experienced and established management team with demonstrated performance record
- ✓ Top-rated real estate company across DFM and ADX (ESG Invest) as of 2020⁴

Note

- . Aldar estimate for primary residential sales in designated Investment Zones in Abu Dhabi.
- 2 Δs of Ω2-Ω2-2Ω23
- 3. Owned in consortium with ADQ. Consortium owns 85.5% of SODIC (Aldar share of 59.9%)

4 Latest available rating

KEY VALUE DRIVERS

LEADING ABU DHABI PROPERTY COMPANY WITH DIVERSIFIED BUSINESS MODEL COMPRISED OF TWO CORE BUSINESSES; ALDAR INVESTMENT AND ALDAR DEVELOPMENT



17

Mkt Cap: AED 34.8bn / US\$ 9.5bn¹
Credit rating: Baa2 (Parent) / Baa1 (AIP)²



Revenue: AED 11.2bn / US\$ 3.0bn³ EBITDA: AED 3.7bn / US\$ 1.0bn³

	Aldar Investment	Aldar Development		
Investment Properties	Diversified portfolio of retail, commercial, residential and logistics assets in UAE Highest non-GRE credit rating in region (Baa1) ² GAV of AED 24bn (US\$ 6.4bn) ⁶	Property Development &	Aldar's core UAE residential build-to-sell business 69mn sqm strategic land bank across key designated investment zones in the UAE 2022 sales of AED 11bn (c. US\$ 3bn)	
Hospitality & Leisure	Portfolio of hotel and leisure assets anchored around Yas and Saadiyat Islands in Abu Dhabi and in Ras Al-Khaimah GAV of AED 4.5bn (US\$ 1.2bn) ⁶	Sales	 UAE revenue backlog of AED 12.1bn (US\$ 3.3bn) Sales guidance of AED 15-17bn (c. US\$ 4.1 – 4.6bn) for 2023 (including Egypt) 	
Education	Leading education group in Abu Dhabi Operates 28 schools, c.33k pupils Committed over AED 1bn (US\$ 270m) for growth BBITDA of AED 154mn (US\$ 42m) ³	Project Management Services	Fee-based development management business with the Government of Abu Dhabi Capital projects backlog of AED 64.8bn (US\$ 17.6bn), Guidance of AED 500-550mn (c. US\$136m-150m) of annual gross profit	
Principal Investments	High growth strategic businesses including property and facilities management subsidiaries (Provis, Khidmah) • EBITDA of AED 98mn (US\$ 27m) ^{3,5}	Egypt	 Majority stake in leading Egyptian developer, SODIC⁴ 2022 sales of AED 3.4bn (US\$ 0.9bn; EGP 21bn) Revenue backlog of AED 5.5bn (US\$ 1.5bn; EGP 34bn) as of Dec-22 	

Note:

1. Share price of AED 4.46 (as of close 30 Dec 2022).

Revenue AED 4.5bn / US\$ 1.2bn³

- Moody's credit rating for Aldar Investment Properties LLC which comprises the majority of Aldar's Investment properties portfolio.
 AIP is an issuer of US\$ 1bn of Islamic bonds maturing in 2025 and 2029.
- Revenue AED 7.0bn / US\$ 1.9bn³

EBITDA AED 1.5bn / US\$ 0.4bn³

- Financials as of FY 2022.
- SODIC owned in consortium with ADQ. Consortium owns 85.5% of SODIC (Aldar share of 59.9%).
- . Recurring EBITDA for Principal Investments excluding Pivot.
- . Including acquisitions during 2022.

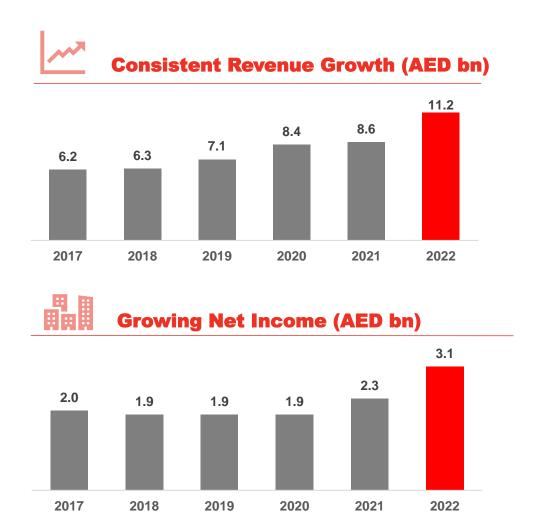
ALDAR INVESTOR PRESENTATION — 6. Including acquisitions during 2022.

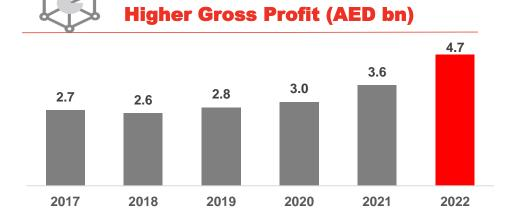
EBITDA AED 2.4bn / US\$ 0.7bn3

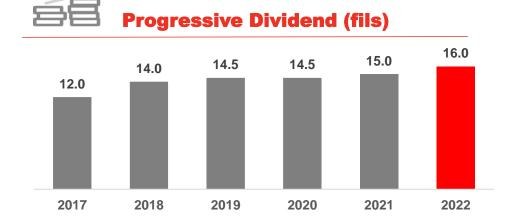
STRONG FINANCIAL PERFORMANCE ACROSS BUSINESSES



POISED FOR GROWTH THROUGH STRATEGIC DEPLOYMENT OF SURPLUS CAPITAL INTO NEW ASSET CLASSES AND GEOGRAPHIES







ROBUST GROUP BALANCE SHEET SUPPORTING GROWTH



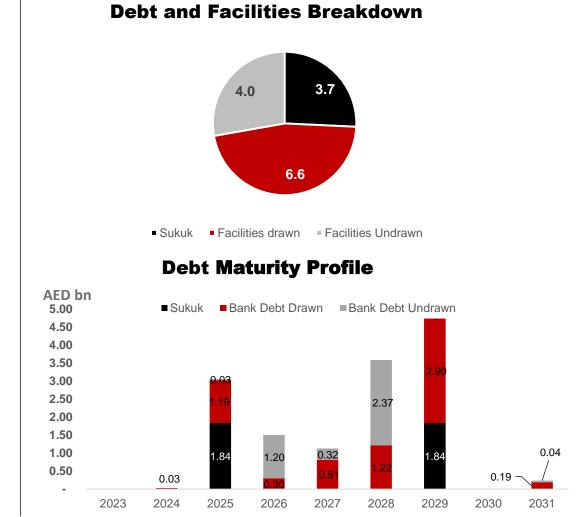
HIGHEST NON-GRE / CORPORATE CREDIT RATING OF BAA1 (ALDAR INVESTMENT PROPERTIES) WITH ONE OF THE LOWEST COSTS OF CAPITAL

AED 6.5bn
Free Cash¹

AED **4.0bn**Undrawn Facilities

4.9 years

Average debt duration





Note

Excludes AED 1.1bn cash received from a customer against the development of certain projects

TRANSPARENT DIVIDEND AND LEVERAGE POLICIES

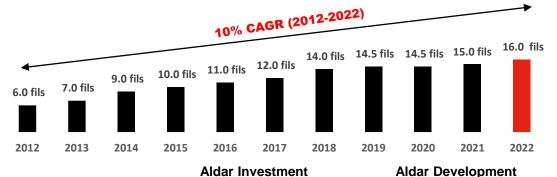
CONSISTENTLY APPLIED DIVIDEND AND LEVERAGE POLICIES DEMONSTRATE STRONG GOVERNANCE AND FINANCIAL DISCIPLINE





SHAREHOLDER RETURNS

- 1-yr and 3-yr Total Shareholder Returns of 14% and 139%, respectively¹
- +AED 9.9bn (USD 2.7bn) in dividends paid to shareholders since 2012
- 10% CAGR dividend growth between 2012-2021



Aldar Investment

Policy	Pay-out factor	Distributable FCF		Realized profit
	Range	65-80%	+	20-40%
Methodolo	gy / key drivers	Net operating income Less: Interest expense, Maintenance capex, Overheads		Upon completion and handover of developments

- Total return based on 1- and 3-year holding period ending on 31-12-2022
- Excludes SODIC.
- Excludes AED 1.1bn cash received from a customer against the development of certain projects



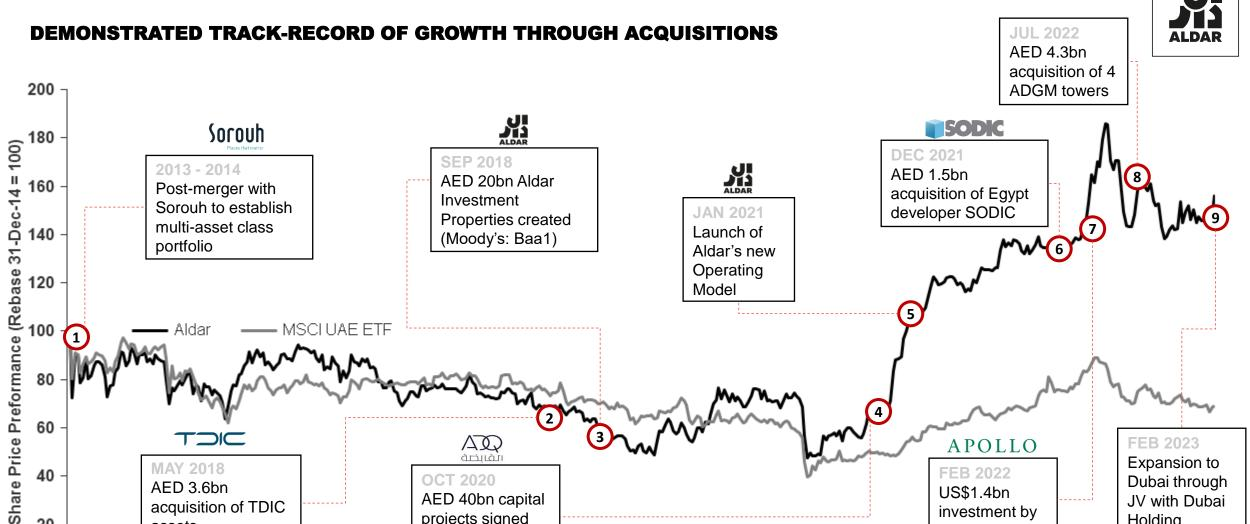
BALANCE SHEET

- Robust balance sheet with debt well within stipulated LTV policies and ample liquidity
- Aldar Investment Properties' Baa1 credit rating (highest non-**GRE** corporate credit rating)
- Aldar became first MENA real estate company to issue a sustainability-linked loan (SLL), having signed an AED 300m (US\$ 82m) bilateral SLL facility with HSBC in July 2022

	Aldar Investment	Aldar Development	
Outstanding Debt (AED bn) ² (as at 31-Dec-22)	Sukuk: 3.7bn Bank: 6.0bn	Bank: 0.1bn	
LTV ^{2,3} (as at 31-Dec-22)	35.9%	2.5%	
Leverage Policy	<40%	<25%	
Cost of debt ²	4.9	8%	
Avg. maturity ²	4.88 y	/ears	
Liquidity	 AED 6.5bn free & subsidiary cash⁴ AED 4.0bn committed undrawn bank facilities 		
AIP Credit Rating	 Baa1 stable (Moody's) Issuer of US\$ 1bn of Islamic bonds maturing in 2025 and 2029 		

ALDAR INVESTOR PRESENTATION

TRACK RECORD OF GROWTH



projects signed

Dec-17

Jun-18

Dec-18

Jun-19

Dec-19

Jun-20

with ADQ

Jun-17

Dec-16

Note: Share price as of close on 14 February 2023; Source: Refinitiv Eikon

Dec-15

Jun-16

assets

21

Holding

Dec-22

Jun-22

investment by

Dec-21

Apollo

Jun-21

Dec-20

Jun-15

ALDAR GROWTH AGENDA







DEVELOPMENT

- Structural increase in Abu Dhabi development
- Growth of Project Management Services feebased income stream
- Geographic diversification (Egypt, Dubai, KSA)



INVESTMENT

- Capital deployment for asset and geographic diversification
 - Logistics / warehouses
 - Expansion beyond Abu Dhabi and UAE
- Opportunistic consolidation in UAE across existing asset classes
- Scale Education and Principal Investments

ENABLERS

Sustainability / ESG	Operational Excellence	People	Customer Centricity	Innovation	Digital Transformation	
-------------------------	---------------------------	--------	------------------------	------------	---------------------------	--

CAPITAL DEPLOYMENT – 2022



SIGNIFICANT ACTIVITY IN 2022 ACROSS EXISTING AND NEW MARKETS: C. AED 11.5 BN OF CAPITAL DEPLOYED OR COMMITTED – 7-8% STABILIZED NOI YIELD ON INVESTMENTS

	Aldar Investment (c	. AED 7.4bn)			Aldar Development (c. AED 4.1bn)	
Date	Transaction	Value (AED mn)	Segment	Date	Transaction	Value (AED mn)	Segment
	Q1				Q2		
Feb	Al Hamra Mall (RAK)	410	IP (Retail)	Apr	Acquisition of 6.2m sqm prime land	3,680 ⁵	Development
	Q2				located on the east side of Saadiyat Island		Land
Apr	Ultra-all-inclusive Rixos Bab Al Bahr bead resort (RAK)	ch 770	H&L		Q3		
Apr	Abu Dhabi Business Hub¹	400	IP (Logistics)	Jul	Acquisition of land rights adjacent to / in proximity to Nurai Island	350	Development Land
Jun	Al Shohub Private School	80	Education	11	Acquisition of land adjacent to	95	Development
	Q3			Jul	Jul Acquisition of land adjacent to DoubleTree by Hilton Al Marjan Island		Land
Jul	Nurai Island Luxury beachfront Resort	250	H&L		(RAK)		
Jul	Luxury DoubleTree by Hilton Al Marjan Island (RAK)	715	H&L				
Jul	4 Grade-A commercial buildings ² at Abu Dhabi Global Market (ADGM)	4,300	IP (Commercial)				
Q3	Spark Security and Others ³	178	Principal Investments	Note:			
	Q4			1. Al	dar ownership of 70% in ADBH. cluding two multi-story car parks with a total of 5,088 p	arking spaces.	
Dec	Al Maryah Tower⁴	270	IP (Commercial)	3. In 4. Al	cludes AED 37mn in Q4 2022 dar ownership of 60% in Al Maryah Tower		

Acquisition consideration to be paid in-kind as the development progresses, construction started in H2 2022 for a 4-year development period.

APOLLO TRANSACTION

ALDAR COMPLETED LONG-TERM US\$1.4B INVESTMENT TRANSACTION WITH APOLLO IN 2022



US\$ 1.4bn of Long Term Investment

Land Joint Venture

 US\$ 500mn investment into a joint venture between Aldar Properties PJSC and Apollo for a portion of AP's landbank



Hybrid Perpetual Notes

 US\$ 500mn non-call 15 Hybrid Perpetual Notes to Aldar Investment Properties (AIP) completed and priced at 5.625%



Closed 23rd March 2022

Equity

 US\$ 400mn equity in Aldar Investment Properties (AIP) at NAV.



- Land Joint Venture
 - Diversifies funding sources and unlocks dormant capital without losing strategic control of land bank
- Hybrid Perpetual Notes
 - Largest corporate hybrid private placement in the MENA region, with the longest non-call period
- Equity
 - New equity issued at NAV is a testament to the credibility of AIP investment portfolio

KEY SUSTAINABILITY UPDATES



Progress in our sustainability strategy

Economy

- Recirculated AED 7.6 billion to the local economy by awarding contracts to ICV-certified companies.
- Trained 400+ suppliers on sustainability

Community

- Announced the first Sustainable City in Abu Dhabi on Yas Island in collaboration with Diamond Developers
- Introduced a revamped CSR strategy and an investment model which places strategic collaborations at the heart of our approach to create positive social and environmental impact.

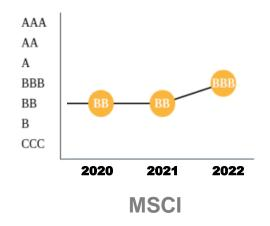
People

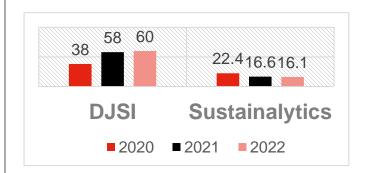
- Launched the free, 24/7 grievances hotline for workers deployed on three of our active project sites.
- 100% of general contractors have demonstrated an improvement in employment practices related compliance since their initial onboarding.
- Women in top-management from 18.6% in 2021 to 21.7% in 2022.
- Group turnover rate down from 23.6% in 2021 to 18.7% in 2022.

Environment

- Activated Aldar Net Zero Plan, that outlines our pathway to achieve Net Zero emissions by 2050.
- Completed the energy retrofit project on 38 assets under management and committed to report savings in 2023.
- Invested additional AED 25 million in energy retrofit projects across 13 of our managed residential communities. Completion expected in May 2023.

ESG rating improvement Year-on-Year





TOGETHER WE CAN ACHIEVE NET ZERO.





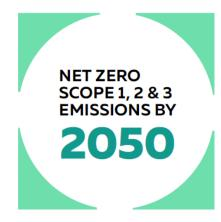
CLEAR TARGETS TO COMPEL ACTION



90% REDUCTION IN SCOPE 1 AND 2 EMISSIONS

45% REDUCTION IN SCOPE 3 EMISSIONS INTENSITY

v. 2021 baseline.



97% REDUCTION IN GREENHOUSE GAS EMISSIONS

produced by our value chain where we exert reasonable control over reduction activities

OUR DECARBONISATION FOCUS AREAS



LOW CARBON DESIGN



LOW CARBON SUPPLY CHAIN



GREEN CONSTRUCTION



CLEAN ENERGY



RESOURCE EFFICIENCY & MANAGEMENT



TENANT INITIATIVES



CIRCULAR ECONOMY



SUSTAINABLE ACQUISITIONS

Note:

Scope 1 emissions are direct emissions from owned or controlled sources

Scope 2 emissions are indirect emissions from the generation of purchased energy

Scope 3 emissions are all indirect emissions (not included in scope 2) that occur in the value chain of the reporting company, including both upstream and downstream emissions

2023 GUIDANCE



A	lda	ar
Gı	rou	ıp

Equity Deployment

AED 5bn

Aldar Development

Group Sales

AED 15 to 17bn

Group Revenue Backlog

AED 21 to 23bn

Project Management Gross Profit

AED 500 to 550mn

Aldar Investment

Adj. EBITDA

AED 2.0 to 2.1bn^{1,2}

¹ Excludes Pivo

² Adjusted for fair value movements (excluding amortization of leasehold assets), reversal of impairments, and one-off gains/losses on acquisitions.



ALDAR INVESTMENT

INVESTMENT STRATEGY TAILORED TO FOUR POOLS OF CAPITAL



INVESTMENT PROPERTIES



- Constituting the bulk of Aldar Investment's AUM, Aldar Investment Properties (AIP)'s assets consist of Aldar's residential, commercial, retail and logistics income generating properties
- 65 income generating assets across the commercial office, retail, and residential asset classes in Abu Dhabi
- AUM of AED 24bn (US\$ 6.1bn)¹

ALDAR HOTELS & HOSPITALITY (AH&H)



- Aldar's hospitality and leisure portfolio encompassing hotels, golf clubs, marinas and beach clubs
- Thirteen hotels, three golf courses, three beach properties, one beach club and three marinas across Abu Dhabi
- AUM AED 4.5bn (US\$1.2bn)¹

EDUCATION



- Aldar is heavily invested in schools, catering to the education of more than 33,000 students
- Aldar Education owns and operates its own schools, and manages schools owned by the government and ADNOC.

PRINCIPAL INVESTMENTS



- Aldar's real estate services business comprises
 - Khidmah, a facilities management business, a fullservice facility management solutions provider
 - Provis, a property management business offering sales, leasing, and property management amongst others

Note

1. AUM as of 31-Dec-2022

INVESTMENT PROPERTIES OVERVIEW¹



COMMERCIAL



RESIDENTIAL



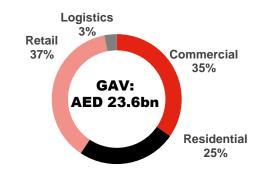
RETAIL

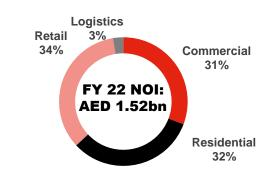


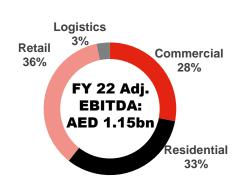
LOGISTICS



No.	15	12	36	2
Leasable area	503,071 sqm	828,662 sqm	536,439 sqm	165,506 sqm
Occupancy	88%	97%	91%	91%
WAULTS (yrs)	4.0	2.8	4.2	4.8
FY 22 Revenue	AED 548mn (FY 21: AED 462mn)	AED 593m (FY 21: AED 567mn)	AED 720m (FY 21: AED 636mn)	AED 48mn (FY 21: n.a.)
FY 22 NOI	AED 462mn (FY 21: AED 400mn)	AED 487m (FY 21: AED 464mn)	AED 516m (FY 21: AED 442mn)	AED 39mn (FY 21: n.a.)
GAV	AED 8,179mn	AED 5,828mn	AED 8,883mn	AED 718mn







Note:

^{1.} UAE only (excluding IPUD and PP&E)

INVESTMENT PROPERTIES - TARGET SECTOR ALLOCATION



ASSESSING ASSET CLASSES

SECTOR CURI		IT AIP EXPOSURE	TARGET GEOGRAPH
	Office	 Increase exposure with focus on assets with mid to long-term leases to reputable tenants Explore sale-and-leaseback opportunities of office headquarters 	UAE / KSA
Commercial Asset Classes	Education & Healthcare	 Long term sale and leaseback transactions with established education operators Explore similar sale-and-leaseback opportunities within healthcare segment 	UAE / KSA
	Industrial, Infrastructure & Data Centres	 Build up a portfolio of quality industrial/logistics assets in established industrial zones (e.g. JAFZA, KIZ Long-term leases of infrastructure assets with government and quasi-government institutions Sale-and-leaseback or forward financing of data centres with long-term, triple-net leases to established 	IIAE / KSA
	dential & staff accom.)	 Focus on fully owned quality properties in prime locations and bulk leases Increase exposure to staff (mid/long-term leases) and student housing (esp. in intl market) Continue disposal of legacy strata units in Abu Dhabi Explore opportunities in other geographies (e.g. KSA) 	UAE / KSA
D. J. J.	Shopping Centres	 Reduce overall exposure through sale of non core assets (e.g. Remal Mall) and limited new investme allocation going forward Opportunistic acquisition strategy focusing on select value-add/repositioning opportunities 	nt UAE / KSA
Retail	Community Retail	 Continue community retail D-Hold acquisitions within Aldar communities Acquisitions of community retail properties in established catchment areas with favourable tenant mi limited e-commerce threat (e.g. F&B, convenience retail, etc.) 	ixes with UAE / KSA
Funds / Pro	pptech / Debt	 Explore direct and indirect (ie. fund) investment opportunities in technology/Proptech Opportunistic exposure to discounted real estate debt and hybrid securities for enhanced yield play 	UAE

HOSPITALITY & LEISURE



32

BROAD RESILIENT PORTFOLIO MAKE UP

HOTELS



- The hotel portfolio consists of assets from 3 to 5 star, in addition to hotel apartments
- · Key assets:
 - W Yas Island
 - Radisson Blu
 - Crowne Plaza
 - Rotana
 - Anantara Eastern Mangroves
 - Nurai Island Resort
 - Rixos Bab Al Bahr Resort
 - DoubleTree by Hilton Resort & Spa Al Marjan Island

GOLF CLUBS



- The golf portfolio features one of the world's top 50 golf course (Yas Links)
- · Key assets:
 - Yas Links Golf Club
 - Saadiyat Beach Golf Club
 - Yas Acres Golf and Country Club

LEISURE



- The leisure portfolio includes marina and beach/beach club facilities on prime beach front locations
- Key assets:
 - Saadiyat Beach Club
 - Kai Beach
 - Yas Beach (leased)
 - Eastern Mangroves Marina
 - Marsa al Bateen Marina
 - Al Bandar Marina

AED	FY 2022	FY 2021
Revenue	AED 828mn	AED 433mn
Adj. EBITDA¹	AED 208mn	AED 77mn
-		100/
Adj. EBITDA Margin	25%	18%
Occupancy	72%	55%
ADR	509	402

FY 2022



Note:

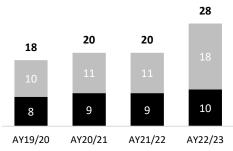
[.] Adjusted for fair value movements (excluding amortization of leasehold assets), reversal of impairments, and one-off gains/losses on acquisitions.

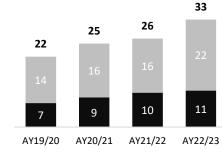
ALDAR EDUCATION – 2ND LARGEST PRIVATE SCHOOL OPERATOR IN UAE TODAY











■ Operated Schools ■ Managed Schools

ALDAR ACADEMIES SHAPING OUR FUTURE











Operated Schools Update

- +14% growth in operated schools enrolment yearon-year
- +6% like-for-like supported by strong demand across all brands.
- Capacity utilisation now stands at 81%
- Majority of schools now rated Outstanding or Very Good by ADEK
- FY 22 margins slightly lower (vs FY 21) primarily due to costs associated with opening schools for the next academic year

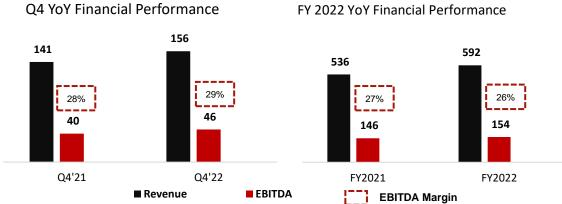
Managed Schools Update

- +31% growth in managed schools enrolment yearon-year
- Appointed to be part of Ajyal Schools pilot programme under Emirates School Establishment, adding 4 new schools across Dubai, Ajman, RAK and Fujairah (first schools outside of Abu Dhabi)
- 3 additional schools added to Charter School programme, taking total schools up to 10 including 13k+ students

AED 1 bn investment plan now fully committed adding close to 12,000 seat capacity by AY25/26



On track for significant financial growth over coming years

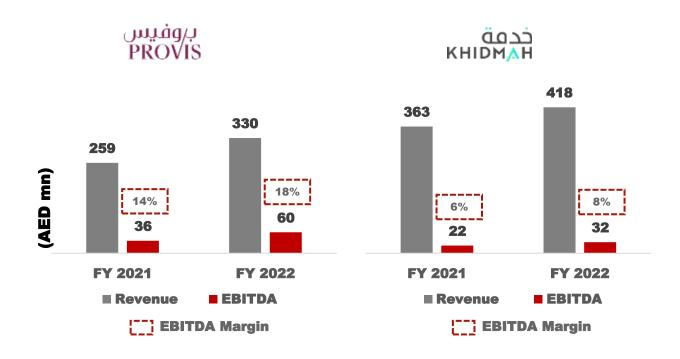


PRINCIPAL INVESTMENTS¹



- Aldar's real estate services arm is comprised of Khidmah, a facilities management business and Provis a property management business
- Provis undertakes sales and leasing, property management, consultancy services and valuation advisory amongst others – manages more than c. 70k residential units; 375k sqm of commercial assets and over 620k sqm of retail GLA
- Khidmah is a full-service facility management solutions provider focused on domestic, commercial and retail facility management solutions with over 10,500 team members.

- Principal Investments FY 2022 EBITDA increased 72% YoY to AED 98mn
- Largely due to Provis' new revenue streams such as the integrated facilities management services for the government, as well as additional fees from both the owner's association and advisory functions



Note:

Excludes Pivot

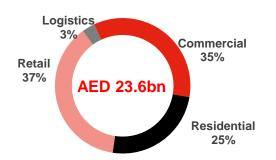
ALDAR INVESTMENT CAPITAL DEPLOYMENT – 2022

C. AED 7.4 BN OF CAPITAL DEPLOYED ACROSS EXISTING AND NEW SEGMENTS – NOI YIELD GUIDANCE OF 7-8%



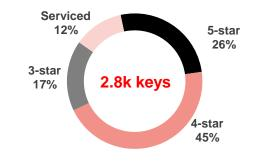


FY 2022 AUM²

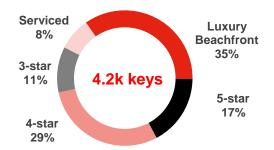


- Existing portfolio rebalanced increasing commercial (grade-A office) to a third of AUM
- Addition of new logistics segment
- Geographic diversification into RAK

Hospitality & Leisure (No. of keys)







- Consolidation in high-end segment
- Introduction of luxury beachfront segment
- Geographic diversification into RAK

Note:

- UAE only (excluding SODIC IP).
- 2. Including fair value movement

ALDAR INVESTMENT - KEY PILLARS



01

Extremely high-quality asset base that cannot be easily replicated

02

Well-formulated allocation strategy across sectors

03

Clear and focused direction of travel (growth and ultimate AuM)

04

Leveraging the Group network to drive operational and financial synergies

05

Best-in-class investment platform for attracting, retaining and nurturing talent

06

Portfolio management expertise that can be easily exported to neighboring markets

07

Intrinsic pillars focused on deploying innovative solutions and disruptive technologies, with sustainability at its core



ALDAR

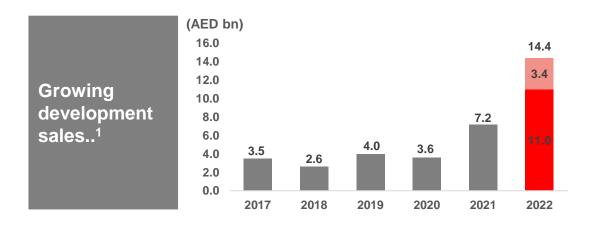
DEVELOPMENT



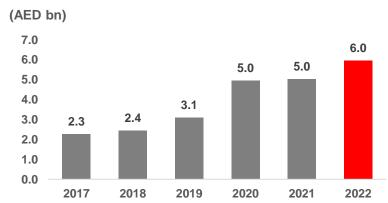
ALDAR DEVELOPMENT – LEADING DEVELOPMENT FRANCHISE IN ABU DHABI AND EGYPT (1/2)



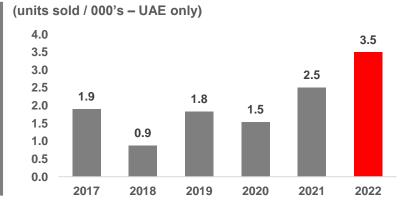
DEVELOPMENT SEGMENT HAS DEMONSTRATED CONSISTENT THROUGH-THE-CYCLE PERFORMANCE OVER THE PAST 5 YEARS, PRIMARILY DRIVEN BY DEVELOPMENT SALES



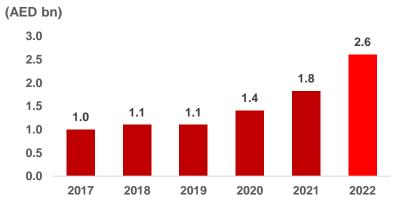












Note:

- I. Including land sales; and includes AED 3.4bn from SODIC in 2022.
- 2. FY 2022 includes AED 0.9bn of revenue and AED 0.4bn of gross profits from SODIC

ALDAR DEVELOPMENT – LEADING DEVELOPMENT FRANCHISE IN ABU DHABI AND EGYPT (2/2)



DIVERSIFIED HOMEBUILDING PLATFORM WITH SIZEABLE BACKLOG AND COMPLEMENTED BY WORLD CLASS PROJECT MANAGEMENT SERVICES BUSINESS

1

Development & Sales

2 Project Management Services

3 Owned Land Bank



Revenue Backlog:17.6bn

UAE AED 12.1bn EGYPT AED 5.5bn



Projects backlog:

AED 64.8bn¹



Total area:

69m sqm



Sales: AED 14.4bn

UAE AED 11.0bn EGYPT AED 3.4bn



Fee-only contracts:

c. 4.7% fee¹



Total GFA²:

c.10m sqm



Avg. gross profit margins:

30-35%



Avg. gross profit margin:

+75%



Focus on prime destinations:
Yas Island
Saadiyat Island

Note

- Fee calculated on total project value.
- GFA has not been allocated to entire landbank.

UAE DEVELOPMENT PROJECTS PIPELINE



		Total as at 31 Dec 22						
		Launch		Net Sales value				
Project	Location	date	Sold units	(AED mn)	Units launched	% sold	% completion	Project Status
Ansam	Yas Island	2014	544	950	547	99.5%	100%	Handed over
Hadeel	Al Raha Beach	2014	233	482	233	100%	100%	Handed over
Nareel	Abu Dhabi Island	2015	160	1,490	161	99.4%	100%	Handed over
Werief	Khalifa City	2015	286	675	286	100%	100%	Handed over
Jawaher	Saadiyat Island	2016	83	760	83	100%	100%	Handed over
Lea	Yas Island	2019	238	482	238	100%	100%	Handed over
Meera	Reem Island	2015	406	518	408	99.5%	100%	Handed over
Mamsha	Saadiyat Island	2016	458	1,980	461	99.3%	100%	Handed over
Mayan	Yas Island	2015	496	962	512	96.9%	100%	Handed over
Yas Acres	Yas Island	2016	651	2,428	652	99.8%	100%	Handed over
The Bridges	Reem Island	2017	629	653	636	98.9%	100%	Handed over
Water's Edge	Yas Island	2017	2235	2,433	2262	98.8%	100%	Handed over
Reflection B	Reem Island	2018	187	209	192	97.4%	100%	Handed over
Alghadeer	Seih Sdeirah	2018	678	529	707	95.9%	100%	Handed over
Al Reeman	Al Shamka	2019	923	1,532	996	92.7%	100%	Handing over
Al Reeman II	Al Shamka	2019	558	595	558	100%	79%	under construction
Reserve	Saadiyat Island	2019	223	518	224	99.6%	100%	Handing over
Noya	Yas Island	2020	509	965	510	99.8%	56%	under construction
Noya Viva	Yas Island	2021	474	998	479	99%	34%	under construction
Noya Luma	Yas Island	2021	189	564	189	100%	24%	under construction
Saadiyat Reserve The Dunes	Saadiyat Island	2021	83	617	83	100%	29%	under construction
Al Gurm Ph2	Al Gurm	2021	68	722	71	95.8%	36%	under construction
Yas Acres-Magnolias	Yas Island	2021	308	1,196	312	98.7%	33%	under construction
Yas Acres-Dhalias	Yas Island	2021	120	519	120	100%	38%	under construction
Reflection A	Reem Island	2022	171	192	182	94%	100%	Handing over
Louvre Residences	Saadiyat Island	2022	416	1,277	421	98.8%	Launched	under construction
ay Alreeman	Al Shamka	2022	521	1,959	554	94%	6%	under construction
Grove Heart	Saadiyat Island	2022	608	1,110	612	99.3%	15%	under construction
Yas Acres North Bay	Yas Island	2022	22	350	22	100%	Launched	under construction
Yas Golf Collection	Yas Island	2022	280	371	519	53.9%	Launched	under construction
/as Park Gate	Yas Island	2022	464	1,100	508	91.3%	Launched	under construction
Yas Park Views	Yas Island	2022	120	444	341	35.2%	Launched	under construction
Saadiyat Lagoons	Saadiyat Island	2022	270	1,997	1549	17.4%	Launched	under construction
Aldar developments (ex handed o	•		12,067	26,739	14,080	85.7%		
West Yas	Yas Island	2015	988	4,543	1007	98.1%		Handed over
West Yas plots	Yas Island	2018	203	681.32	203	100%		Handed over
Total developments			13.258	31,963	15,290	86.7%		

Highlights

- 86% of launched pipeline sold
- Revenue backlog of AED 12bn
- FY 2022 development sales of AED 11bn driven primarily by:
 - Saadiyat Lagoons: AED 2bn across 270 units
 - Grove: AED 1.1bn across 608 units from Grove Heart and AED 1.3bn across 416 units form Louvre Residences
 - Fay Alreeman: AED 2bn across
 521 units
 - Yas Park: AED 1.1bn across 464 units from Yas Park Gate and AED 444mn across 120 units from Yas Park Views

2022 launch

LAND BANK OVERVIEW





DESTINATIONS

GFA

SAADIYAT ISLAND

Updated Master Plan

- Government cultural investments
- Early activations
- Infrastructure & Utilities



Residential focus with retail, commercial and hospitality

The Grove Saadiyat Living Mamsha Lagoons

1. As of 02-02-2023

YAS ISLAND

Residential focus

Nova next phases

Acres next phases

Waters Edge next phase

Differentiated communities offer

New Master Plan for North Yas

- Government entertainment investments
- Infrastructure Upgrades

MINA ZAYED

2.9m

SQM

New Masterplan

- Early activation of Mina Souk
- · District oversight and coordination



Residential focus mixed-use The Marina

The Rocks On the Park

AL GHADEER

New Master Plan

- Park Life
- Lulu Hyper market
- English school

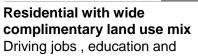
SHAMS AND AL REEMAN

Updated Master Plan

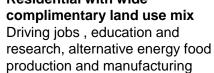
· Responding to changing customers needs








Shams Living Reeman Living

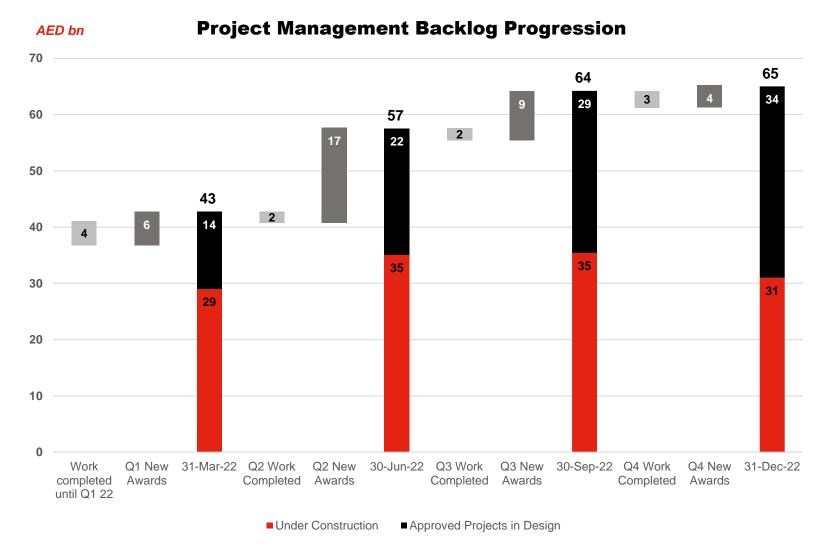




ALDAR PROJECTS

ALDAR AWARDED AED 35.6 BILLION OF NEW PROJECTS IN 2022





Project Management CAPEX Backlog

December 2022:

AED 64.8bn

+56%

YTD

New Awards

FY 2022

AED 35.6bn

EXPANSION INTO EGYPT





- SODIC was founded in 1996 and listed on the EGX Aldar acquired a majority stake of 85.5% in consortium with ADQ in December 2021
- Leading Egyptian real estate developers, focused on:
 - Class-A, largescale, mixed-use communities
 - West Cairo, East Cairo and the North Coast
- Operates in (i) real estate sales, (ii) cities and resorts management, (iii) Investment properties and (iv) clubs and golf courses
- Well-diversified land bank with approximately 4.8mn sqm of unlaunched land in its key markets

KEY OPERATIONAL METRICS



AED 3.4 bn (US\$ 0.9bn; EGP 21bn) 2022 contracted sales



AED 5.5bn (US\$ 1.5bn; EGP 34bn) Revenue backlog as of 31 Dec 2022



c.16.5 mn sqm Total land bank o/w 70% developed



c.4.8mn sqmUnlaunched projects (undeveloped)



+13k units
Delivered since inception



+19k units
Sold since inception



CONTACT US



For any further enquiries please contact:

Pamela Chahine Head of Investor Relations

Tel: +971 (0)2 810 6585

Email: pchahine@aldar.com

Omar Nashaat

Investor Relations

Tel: +971 (0)2 810 6237

Email: onashaat@aldar.com

DISCLAIMER



This presentation is intended for information purposes only and does not constitute or form part of an offer for sale or subscription or an invitation or solicitation of an offer to subscribe for or purchase securities of any kind and neither this document nor anything contained herein shall form the basis of any contract or commitment from any party whatsoever. Information, including but not limited to financial information, in this presentation should not be considered as a recommendation in relation to holding, purchasing or selling shares, securities or any other instruments in or, in entities related to, Aldar or any other company. The distribution of this presentation in certain jurisdictions may be restricted by law and persons into whose possession this presentation comes should inform themselves about, and observe, any such restrictions.

This presentation includes forward-looking statements. The words "believe", "anticipate", "expect", "intend", "aim", "plan", "predict", "continue", "assume", "positioned", "may", "will", "should", "shall", "risk" and other similar expressions that are predictions of or indicate future events and future trends identify forward-looking statements. These forward-looking statements include all matters that are not historical facts. In particular, the statements regarding strategy and other future events or prospects are forward-looking statements. Recipients of this document should not place undue reliance on forward-looking statements because they involve known and unknown risks, uncertainties and other factors that are in many cases beyond the control of the Company. By their nature, forward-looking statements & projections involve risks and uncertainties because they relate to events and depend on circumstances that may or may not occur in the future. Forward-looking statements are not guarantees of future performance and the Company's actual results of operations, financial condition and liquidity, and the development of the industry in which the Company operates may differ materially from those made in or suggested by the forward-looking statements contained in this document. The cautionary statements set forth above should be considered in connection with any subsequent written or oral forward-looking statements that the Company, or persons acting on its behalf, may issue.

Some information contained in this presentation, including but not limited to information relating to the real estate and financial markets, are compiled from sources known to be reliable and/or publicly available data reasonably assumed to be accurate (the "Source Data"). The Source Data may contain errors and/or inaccuracies; Aldar provides no warranties or guarantees of any kind, expressed or implied, and accepts no responsibility whatsoever, with regard to the accuracy, completeness or correctness of the Source Data used in the Presentation.

The information and opinions contained in this presentation are provided for information purposes only and are subject to change, updating, correction, verification and amendment without notice. Neither the Company nor its affiliates, directors or advisors is under any obligation to update or keep current the information or opinions contained herein which are subject to change without notice. No representation, warranty or undertaking, express or implied, is made as to, and no reliance should be placed on, the fairness, accuracy, completeness or appropriateness of the information and opinions contained in this presentation. None of the Company or any of its respective affiliates, advisors or representatives, directors, officers, employees, or agents shall have any liability whatsoever for any loss however arising from any use of this presentation or its contents, or otherwise arising in connection with this presentation

This disclaimer is to be considered an integral part of the Presentation.



THANK YOU

